
Park Operations Staffing Plan

Greenways Advisory Committee March 7, 2024



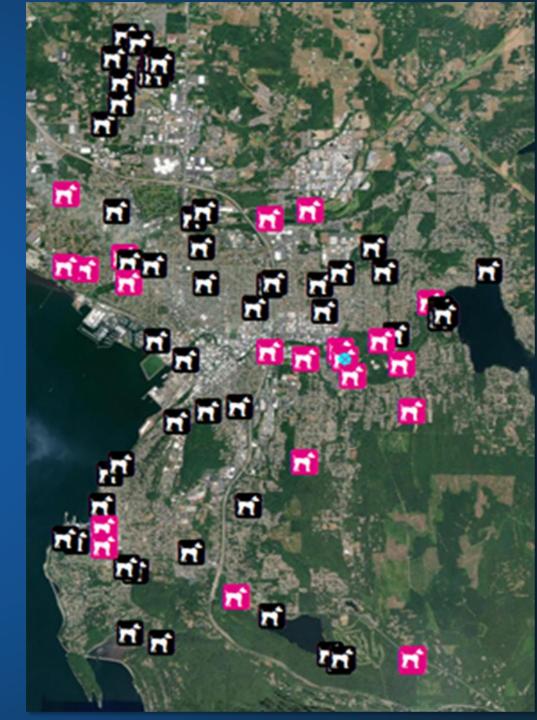


Park Expansion (2011-2024)

New Programs







In 2023

The City of Bellingham's Parks Volunteer Program...

10,952

Native Plants Planted

3,267

... from our nursery

OF BELLING

ASHINGTON

5,516

Volunteers Engaged

Students Taught

955

11,852 Volunteer Hours Served

Since 2011:

- 5 new parks (93.5 acres)
- 2 new trailheads
- 1 new playground (Maritime Heritage)
- 1 new swimming dock (Bloedel)
- 2 new restroom buildings (Birchwood/Blvd)
- 5.39 acres of wetland mitigation plantings
- *10.26 miles of new trails





*There are also private development trails added to the park system each year

Wetland Mitigation 8,640 plants 8.48 acres

Cordata Park

Cordata Park Picnic Shelter



Deteriorating infrastructure

VFA - Parks Structures with > \$100,000 in Deferred Maintenance August 2019


Asset	Size	Total Requirements Cost	FCI	% Deficiency	Use Level
Woodstock Farm Barn	2,800 SF	\$397,771	0.86	86%	Medium
Woodstock Farm Gate's House	6,100 SF	\$1,266,695	0.80	80%	Medium
Cornwall Park South Restrooms	2,048 SF	\$283,462	0.79	79%	High
Woodstock Farm Studio	846 SF	\$184,452	0.75	75%	Low
Fairhaven Park Pavilion	1,033 SF	\$225,422	0.72	72%	High
Woodstock Farm Cook's House	1,800 SF	\$464,286	0.70	70%	Low
Bayview Cemetery Mausoleum	2,100 SF	\$445,594	0.68	68%	Medium
Lake Padden Bathhouse Restroom	1,455 SF	\$367,274	0.66	66%	High
Woodstock Farm Cowman's Cottage	510 SF	\$139,062	0.61	61%	Low
Broadway Park Restrooms	756 SF	\$108,349	0.61	61%	Medium
Fairhaven Park Shelter and Restrooms	1,984 SF	\$169,705	0.58	58%	High
Cornwall North Shelter and Restroom	2,160 SF	\$149,546	0.57	57%	High
Lake Padden Playground Restroom	451 SF	\$132,803	0.57	57%	High
Bloedel Donovan Pavilion	1.033 SF	\$179,402	0.51	51%	High
Elizabeth Park Restrooms	1,054 SF	\$103,752	0.49	49%	Medium
Lake Padden Dog Park Restroom	1,380 SF	\$149,841	0.47	47%	High
Forest and Cedar Restrooms	756 SF	\$104,950	0.39	39%	Medium
Bayview Cemetery Office	2,039	\$158,400	0.34	34%	High
Maritime Heritage Pavilion and Restrooms	2,409 SF	\$112,076	0.14	14%	Medium
Civic Field North Grandstand	8,750 SF	\$292,535	0.08	8%	Medium
Civic Field South Grandstand	27,389 SF	\$609,429	0.06	6%	High
Joe Martin Field Grandstand	8,330 SF	\$110,131	0.05	5%	High

TOTAL

\$6,154,937

* Excluding Lake Padden Golf Course assets

Facility Condition Index (FCI)







Storm Response, Graffiti, and Vandalism

Main Goals



Greenways Today and Tomorrow

- Re-align operations staff to utilize Greenways Levy Funding
- Improve maintenance and operations at all locations
- Address staffing for past acquisitions, an increasing workload, and growing backlog of deferred maintenance.
- Meet our goals in Pro Plan and Greenways Strategic Plan



King Mountain Community Garden



What We Maintain – Park Operations

Responsible for:

- 46 parks & special use sites
- 3649 total acres of parks and open space
- 86 miles of trails & greenway corridors
- 4 Community Gardens
- Cemetery and Municipal Golf Course

Staffing:

- 50 full-time
- 13 seasonal
- 9 Regular Non-Benefitted (Park Ambassadors/Restoration Educator)



Asset Snapshot



27 restrooms (75 buildings total)



165 garbage cans



256 community garden plots



150 acres of maintained turf

Annual Statistics



NEW park facilities and trails coming soon:

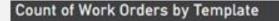
- Cordata Community Park (Phase 2) Opening 2024
- Restroom at Waypoint Park
- King Mountain Community Garden Opening 2024
- King Mountain Playground
- Sunset Pond Loop Trail
- The Pier at Little Squalicum
- Jill's Court Trail
- Bear Creek Trailhead

<u>Note</u>: The 100 Acre Wood Trail system although not new will also added to our trail portfolio.

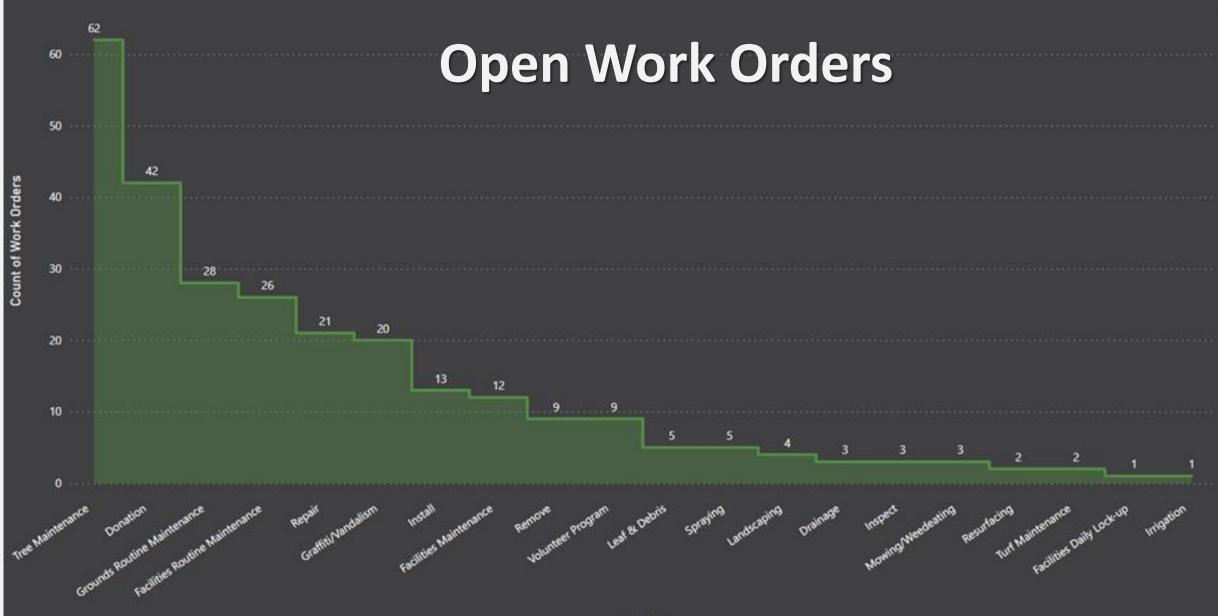
Taking on Maintenance 2024 In Design In Design In Design In Design In the will

Opening 2024





70



Template

Staffing Priorities (8 positions)

#1 Facilities Maintenance (2 Techs/2 MAIII's) 3.5 FTE

#2Supervisors for Facilities/Grounds2 FTE

#3Reappropriate funding for Urban Forestry2 FTE

Community Garden & Mitigation Coordinator and **Park Grounds Technician** which were added at the mid-biennium.

New Positions

7.5 FTE (6 positions) *\$547,000



*Estimated – Classification work needed for Supervisors Does not include Urban Forestry reappropriation

New Fleet and Tools

2 pickup trucks2 dump bed trucks



Does not include Urban Forestry reappropriation



Main Take-aways

More "boots on the ground"

Span of control (supervisor/employee ratios) issues resolved

- More efficient workforce
- Meet our maintenance standards and address backlog
- Proactive vs Reactive _____

• Addresses priorities in Greenways Strategic Plan



Steve Janiszewski, Park Operations Manager 360.778.7102 sgjaniszewski@cob.org

